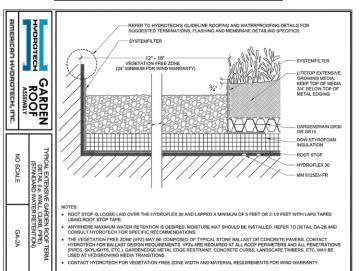










HYDROTECH GREEN ROOF TYPICAL DETAILS







REEN ROOF

 $\begin{aligned} & \text{Sv} = \text{SA X} \left[\left(\text{d x } \, \eta_1 \right) + \left(\text{DL x } \, \eta_2 \right) \right] / 12 \\ & \text{Sv} = \text{Storage Volume} \\ & \text{Green Roof Area} \left(\text{SA} \right) & 18214 \text{ ft}^2 \\ & \text{Media Depth} \left(\text{O} \right) & 4.25 \text{ in} \\ & \text{Drainage Layer Depth} \left(\text{DL} \right) & 0.625 \text{ in} \\ & \text{Media Volume of Voids} \left(\eta_1 \right) & 0.51 \\ & \text{Drainage Layer Volume of Voids} \left(\eta_2 \right) & 0.15 \end{aligned} \end{aligned}$

Green Roof Receive 100% Retention Valu

 Rv =
 3304 ft³
 Max. Rv eligible for discount is Rv1.2"

 Rv =
 24715 gallons

LEGEND



RHUS AROMATICA 'GRO-LOW' GRO-LOW FRAGRANT SUMAC (>2')(N)



JUNIPERUS VIRGINIANA 'GREY OWL' GREY OWL JUNIPER (>2')(N)



ITEA VIRGINICA 'HENRY'S GARNET' HENRY'S GARNET VIRGINIA SWEETSPIRE (>2')(N)



ILEX GLABRA 'COMPACTA' COMPACT INKBERRY HOLLY (>2')(N)



CORNUS SERICEA 'KELSEYI' KELSEY'S DWARF RED-OSIER DOGWOOD (>2')(N)



RHODODENDRON 'ROBLEZA' PPAF AUTUMN BONFIRE ENCORE AZALEA (>2')

LIRIOPE MUSCARI 'EMERALD GODDESS' EMERALD GODDESS LILY TURF (<2')



IRIS VERSICOLOR BLUE FLAG IRIS (18" O.C. SPACING)(>2')(N)



RUDBECKIA FULGIDA 'FULGIDA' BLACK EYED SUSAN (18" O.C. SPACING)(>2')(N)



BAPTISTA AUSTRALIS FALSE INDIGO (18" OC SPACING)(>2')(N)

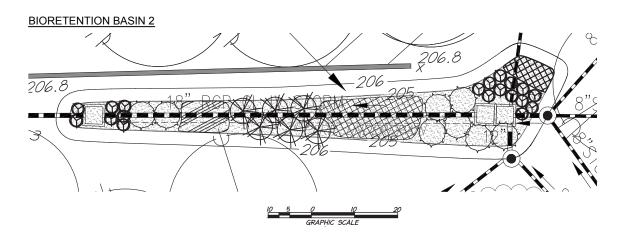


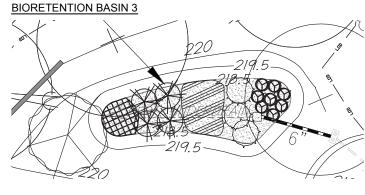
LIRIOPE MUSCARI 'BIG BLUE' BIG BLUE LILY TURF (18" O.C. SPACING)(<2')



GREEN ROOF SEDUM TILE MID-ALTANTIC SEDUM BLEND

BIORETENTION BASIN 1











		egggg.co	Openior	Green Area Ratio	
* *	Address 23rd and Savannah Streets, SE		194	Lot 2, 3 & 4	Zone District RA-1
	Other TERRACE MANOR REDEVELOPMENT	Lot area (sf)	Minimum Score	Multiplier	GAR Score
	Lot size (enter this value first) *	100,260	.4	SCORE:	0.505
	Landscape Elements		Square Feet	Factor	Total
Α	Landscaped areas (select one of the following for each	n area)			
1	Landscaped areas with a soil depth < 24"		square feet O square feet	0.30	-
2	Landscaped areas with a soil depth ≥ 24"		41,260	0.60	24,756.0
3	Bioretention facilities		square feet 3,491	0.40	1,396.4
В	Plantings (credit for plants in landscaped areas from S	ection A)		Native Bonus	
1	Groundcovers, or other plants < 2' height	# of plants	square feet 342	0.20 square feet # of plants	68.4
2	Plants ≥ 2' height at maturity - calculated at 9-sf per plant	474	4266	0.30 474	1,279.8
3	New trees with less than 40-foot canopy spread - calculated at 50 sq ft per tree	# of trees	300	0.50 6	150.0
4	New trees with 40-foot or greater canopy spread - calculated at 250 sq ft per tree	# of trees	6500	# of trees	3,900.0
5	Preservation of existing tree 6" to 12" DBH - calculated at 250 sq ft per tree	# of trees	1250	0.70 # of trees	875.0
6	Preservation of existing tree 12" to 18" DBH - calculated at 600 sq ft per tree	# of trees	0	# of trees	-
7	Preservation of existing trees 18" to 24" DBH - calculated at 1300 sq ft per tree	# of trees	1300	# of trees	910.0
8	Preservation of existing trees 24" DBH or greater - calculated at 2000 sq ft per tree	# of trees	•	# of trees	-
9	Vegetated wall, plantings on a vertical surface		square feet	0.60 square feet	-
С	Vegetated or "green" roofs				
1	Over at least 2" and less than 8" of growth medium		26,480 square feet	0.60 square feet	15,888.0
2	Over at least 8" of growth medium		square jeet	0.80	-
D	Permeable Paving***				
1	Permeable paving over 6" to 24" of soil or gravel		square feet	0.40	-
2	Permeable paving over at least 24" of soil or gravel		square feet	0.50	
E	Other				
1	Enhanced tree growth systems***		square feet	0.40	1.5
2	Renewable energy generation		square feet 0	0.50	-
3	Approved water features		square feet	0.20	-
F	Bonuses	sub-total of sq ft	85,189		
1	Native plant species		square feet 13,616	0.10	1,361.6
2	Landscaping in food cultivation		square feet	0.10	
3	Harvested stormwater irrigation		square feet	0.10	
	30 0 0 0 0 0 0 0 0 0 0 0 0 0 0 0 0 0 0	third of the C	Green Area Ratio nu		50,585
Perm	eable paving and structural soil together may not qualify for more than one Total square footage o			e growth.	

STATEMENT BY CERTIFIED LANDSCAPE EXPERT:

THIS IS TO CERTIFY THAT I HAVE EXAMINED ALL REQUIRED GAR PLAN SUBMITTALS PRIOR TO SUBMISSION. I FURTHER CERTIFY THAT ALL ASPECTS OF THE SUBMITTAL, INCLUDING LANDSCAPE ELEMENTS WITHIN THE LOT AND LISTED GAR SCORE, HEET THE SPECIFICATIONS REQUIRED UNDER CHAPTER 34 OF TITLE II OF THE DISTRICT OF COLUMBIA MUNICIPAL REGULATIONS

JASON RADICE, RLA, ASLA, LEED-AP

NAME AND TITLE

9900 MAIN STREET, SUITE 400

ADDRESS
FAIRFAX, VA 22031

DATE 01/02/2019 PHONE NO: 703-273-6820

CERTIFIED LANDSCAPE EXPERT SIGNATURE CERTIFITING ORGANIZATION CERTIFICATION NUMBER







CONCEPTUAL PLANT MIX



Grey Owl Juniper Foundation Plant – Evergreen, Consistent 3' Height Without Pruning. Silvery Grey Color, Native, Low Water, Durable Plant



Compact Inkberry Maintains Button Like Form – 4' Height Native



Gro-Low Sumac Short Spreading Groundcover/Shrub – Mass Planting Requires Male to Fruit – Bioretention Plant - Brilliant Red Fall Color – Low Water – Durable Plant -Native



Emerald Goddess Liriope Largest Form of Evergreen Liriope 2' High - Low Water – Durable Plant



Black-Eyed Susan Blooms from July to October 30" High – Bioretention Plant



Autumn Bonfire Encore Azalea Repeat Blooming and Fall Color Evergreen Shrub - 3' High



Blue Flag – Iris Versicolor May-June Bloom - Naturalizing Bioretention Plant- 2.5' High



False Indigo May-June Bloom - Naturalizing Bioretention Plant- 4' High



Sedum Tile Mid-Atlantic Mix Sedum Tile Green Roof Plants-2" High



Henry's Garnet Sweetspire Bloom May to June - Naturalizing Bioretention Plant – 4" High



Kelsey's Dwarf Red Osier Dogwood Compact cultivar of red osier dogwood. Bioretention Plant - 2' High









Scarlet Oak
Maroon – Dark Red Fall Color
50'-70' High x 40'-50' Canopy
Native



October Glory Red Maple
Deep Red to Orange Fall Color
40'-50' High x 30'-40' Canopy
Low –Water – Native Variety



Red Sunset Red Maple
Brilliant Red Fall Color
40'-50' High x 30'-35' Canopy
Low –Water – Native Variety



Fuchsia Flower - Orange Fall Color 20'-30' High x 25'-35' Canopy Low –Water – Native



LEGEND



RHUS AROMATICA 'GRO-LOW' GRO-LOW FRAGRANT SUMAC (>2')(N)



JUNIPERUS VIRGINIANA 'GREY OWL' GREY OWL JUNIPER (>2')(N)



ITEA VIRGINICA 'HENRY'S GARNET' HENRY'S GARNET VIRGINIA SWEETSPIRE (>2')(N)



ILEX GLABRA 'COMPACTA' COMPACT INKBERRY HOLLY (>2')(N)



CORNUS SERICEA 'KELSEYI' KELSEY'S DWARF RED-OSIER DOGWOOD (>2')(N)



RHODODENDRON 'ROBLEZA' PPAF AUTUMN BONFIRE ENCORE AZALEA (>2')



LIRIOPE MUSCARI 'EMERALD GODDESS' EMERALD GODDESS LILY TURF (<2')



IRIS VERSICOLOR BLUE FLAG IRIS (18" O.C. SPACING)(>2')(N)



RUDBECKIA FULGIDA 'FULGIDA' BLACK EYED SUSAN (18" O.C. SPACING)(>2')(N)



BAPTISTA AUSTRALIS FALSE INDIGO (18" OC SPACING)(>2')(N)



LIRIOPE MUSCARI 'BIG BLUE' BIG BLUE LILY TURF (18" O.C. SPACING)(<2')



GREEN ROOF SEDUM TILE MID-ALTANTIC SEDUM BLEND

BIC	RETENT	TION 1 PLANTING SCHEDULE							
	QUANTITY	JANTITY BOTANICAL NAME		STOCK	SIZE	STOCK TYPE	NATIVE	GREATER THAN 2' HEIGHT	COMMENTS
KEY			COMMON NAME	CALIPER	HEIGHT				
SHRUE	BS								
CS	12	CORNUS SERICEA 'KELSEYI'	KELSEY'S DWARF RED-OSIER DOGWOOD	N/A	N/A	2 GAL	Υ	Υ	
IG	3	ILEX GLABRA 'COMPACTA'	COMPACT INKBERRY HOLLY	N/A	N/A	2 GAL	Υ	Υ	
IV	4	ITEA VIRGINICA 'HENRY'S GARNET'	HENRY'S GARNET VIRGINIA SWEETSPIRE	N/A	N/A	2 GAL	Υ	Υ	
GRASS	ES/PERENN	IALS							
IS	10	IRIS VERSICOLOR	BLUE FLAG IRIS	N/A	N/A	QUART	Υ	Υ	20 SF @ 18" O.C. SPACING
RF	37	RUDBECKIA FULGIDA 'FULGIDA'	BLACKEYED SUSAN	N/A	6-9"	QUART	Υ	Υ	73 SF @ 18" O.C. SPACING
	66	PLANTS ABOVE 2' MATURE HEIGHT							

				STOCK	SIZE	STOCK		GREATER	
KEY	QUANTITY	BOTANICAL NAME	COMMON NAME	CALIPER	HEIGHT	TYPE	NATIVE	THAN 2' HEIGHT	COMMENTS
HRUE	s								
CS	19	CORNUS SERICEA 'KELSEYI'	KELSEY'S DWARF RED-OSIER DOGWOOD	N/A	N/A	2 GAL	Y	Υ	
IG	8	ILEX GLABRA 'COMPACTA'	COMPACT INKBERRY HOLLY	N/A	N/A	2 GAL	Y	Υ	
IV	6	ITEA VIRGINICA 'HENRY'S GARNET	HENRY'S GARNET VIRGINIA SWEETSPIRE	N/A	N/A	2 GAL	Y	Y	
RASS	ES/PERENN	IALS							
ВА	103	BAPTISTA AUSTRALIS	FLASE INDIGO	N/A	N/A	QUART	Y	Υ	200 SF @ 18" O.C. SPACING
IS	29	IRIS VERSICOLOR	BLUE FLAG IRIS	N/A	N/A	QUART	Υ	Y	57 SF @ 18" O.C. SPACING
RF	40	RUDBECKIA FULGIDA 'FULGIDA'	BLACKEYED SUSAN	N/A	6-9"	QUART	Y	Y	78 SF @ 18" O.C. SPACING
	205	PLANTS ABOVE 2' MATURE HEIGHT						•	

BIC	RETENT	TION 3 PLANTING SCHEDULE							
				STOCK	SIZE	STOCK		GREATER	
KEY	QUANTITY	BOTANICAL NAME	COMMON NAME	CALIPER	HEIGHT	TYPE	NATIVE	THAN 2' HEIGHT	COMMENTS
SHRUE	s								
CS	8	CORNUS SERICEA 'KELSEYI'	KELSEY'S DWARF RED-OSIER DOGWOOD	N/A	N/A	2 GAL	Υ	Υ	
IG	3	ILEX GLABRA 'COMPACTA'	COMPACT INKBERRY HOLLY	N/A	N/A	2 GAL	Υ	Υ	
IV	4	ITEA VIRGINICA 'HENRY'S GARNET'	HENRY'S GARNET VIRGINIA SWEETSPIRE	N/A	N/A	2 GAL	Υ	Υ	
GRASS	ES/PERENN	IALS							
IS	30	IRIS VERSICOLOR	BLUE FLAG IRIS	N/A	N/A	QUART	Υ	Y	58 SF @ 18" O.C. SPACING
RF	57	RUDBECKIA FULGIDA 'FULGIDA'	BLACKEYED SUSAN	N/A	6-9"	QUART	Y	Y	57 SF @ 18" O.C. SPACING
	102	PLANTS ABOVE 2' MATURE HEIGHT							

DECORATIVE LANDSCAPE SCHEDULE

KEY	QUANTITY	RUANTITY BOTANICAL NAME		STOCK	STOCK SIZE			GREATER	
			COMMON NAME	3100K	I	STOCK TYPE	NATIVE	THAN 2' HEIGHT	COMMENTS
				CALIPER	HEIGHT	1176	NATIVE		
REES	3								
AG	12	ACER RUBRUM 'OCTOBER GLORY'	OCTOBER GLORY MAPLE	2"	N/A	B&B	Y	Y	
AS	8	ACER RUBRUM 'FRANKSRED'	RED SUNSET MAPLE	2"	N/A	B&B	Υ	Y	
CC	6	CERCIS CANADENSIS	EASTERN REDBUD	2"	N/A	B&B	Y	Y	
QC	6	QUERCUS COCCINEA	SCARLET OAK	2"	N/A	B&B	Υ	Υ	
SHRUI	38								
JV	65	JUNIPERUS VIRGINIANA 'GREY OWL'	GREY OWL JUNIPER	N/A	N/A	1 GAL	Y	Y	
RA	14	RHUS AROMATICA 'GRO-LOW'	GRO-LOW FRAGRANT SUMAC	N/A	N/A	1 GAL	Υ	Y	
RR	23	RHODODENDRON 'ROBLEZA' PPAF	AUTUMN FIRE ENCORE AZALEA	N/A	N/A	1 GAL	Υ	Y	
RASS	SES/PERENN	IALS							
LG	157	LIRIOPE MUSCARI 'EMERALD GODDESS'	EMERALD GODDESS LILY TURF	N/A	N/A	PLUG	N	N	769 SF - SPACING AS SHOWN
LM	395	LIRIOPE MUSCARI 'BIG BLUE'	BIG BLUE LILY TURF	N/A	6-9"	PLUG	N	N	342 SF @ 12" O.C. SPACING
	102	PLANTS ABOVE 2' MATURE HEIGHT							





